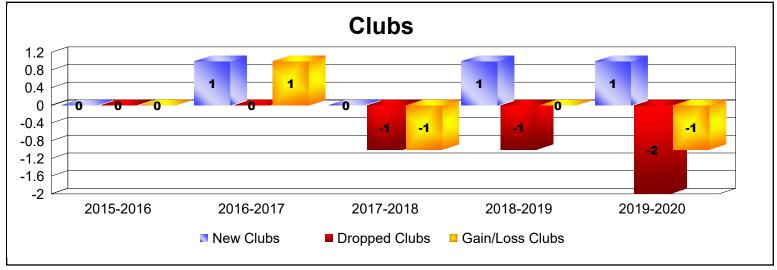
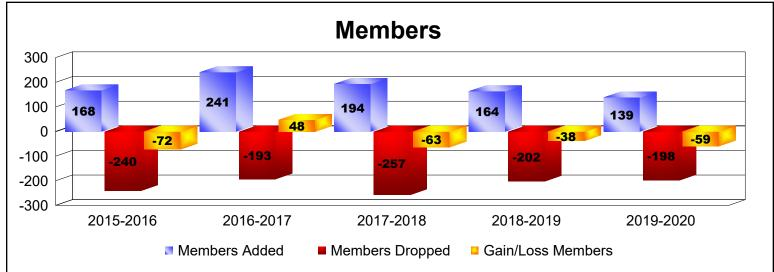
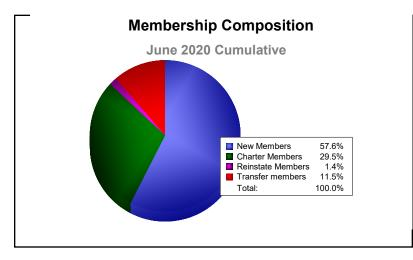
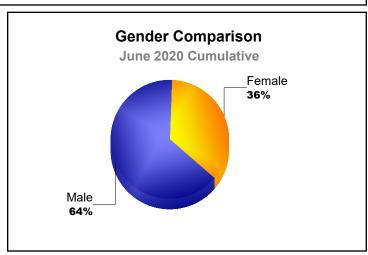
District 22 W
As of June 2020 Cumulative

Year	New Clubs	Dropped Clubs	Gain/ Loss Clubs	New Members	Charter Members	Reinstate Members	Transfer Members	Total Member Added	Total Members Dropped	Gain/ Loss Members
2015-2016	0	0	0	152	2	5	9	168	-240	-72
2016-2017	1	0	1	196	29	9	7	241	-193	48
2017-2018	0	-1	-1	180	0	2	12	194	-257	-63
2018-2019	1	-1	0	114	26	8	16	164	-202	-38
2019-2020	1	-2	-1	80	41	2	16	139	-198	-59
Average	1	-1	0	144	20	5	12	181	-218	-37









MBR0065 Page 1 of 1 7/7/2020 3:39:11AM